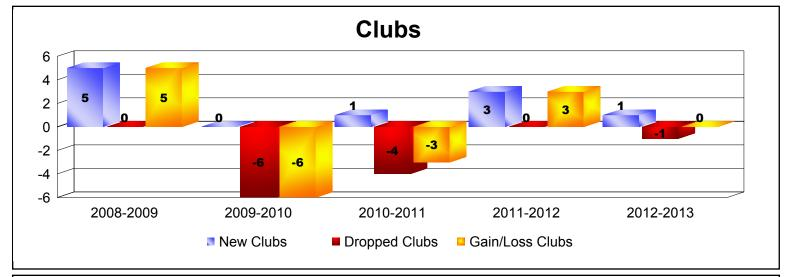
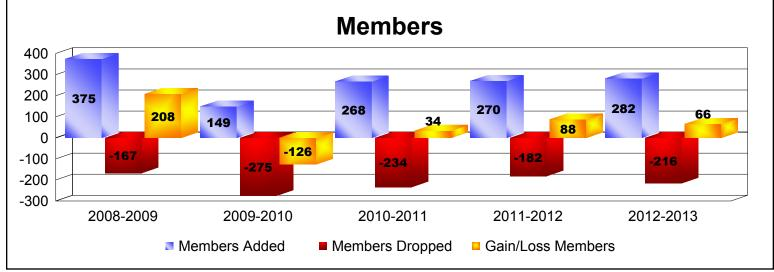
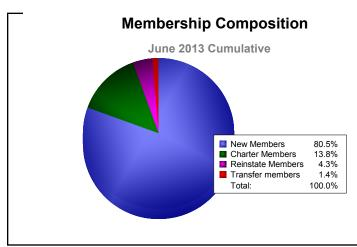
District LD 5

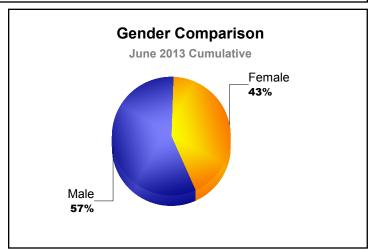
As of June 2013 Cumulative

| Year | New Clubs | Dropped Clubs | Gain/ Loss Clubs | New Members | Charter Members | Reinstate Members | Transfer Members | Total Member Added | Total Members Dropped | Gain/ Loss Members |
|-----------|--------------|------------------|------------------------|----------------|--------------------|----------------------|---------------------|--------------------------|-----------------------------|--------------------------|
| 2008-2009 | 5 | 0 | 5 | 211 | 154 | 7 | 3 | 375 | -167 | 208 |
| 2009-2010 | 0 | -6 | -6 | 134 | 7 | 1 | 7 | 149 | -275 | -126 |
| 2010-2011 | 1 | -4 | -3 | 220 | 34 | 14 | 0 | 268 | -234 | 34 |
| 2011-2012 | 3 | 0 | 3 | 142 | 120 | 6 | 2 | 270 | -182 | 88 |
| 2012-2013 | 1 | -1 | 0 | 227 | 39 | 12 | 4 | 282 | -216 | 66 |
| Average | 2 | -2 | 0 | 187 | 71 | 8 | 3 | 269 | -215 | 54 |









MBR0065 Page 1 of 1 9/12/2013 11:21:53AM